

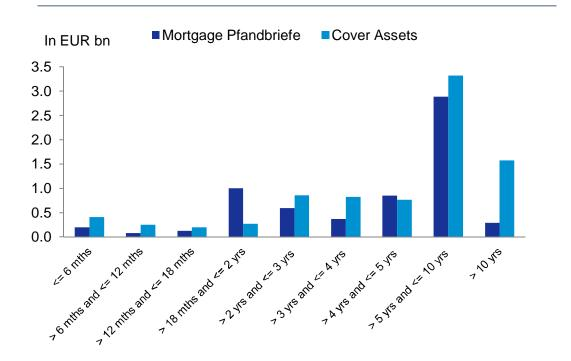
## DB Mortgage Pfandbrief Coverpool - Overview



### Mortgage Cover Pool – Key figures

Cover Pool	2Q2015	4Q2015	2Q2016
Pfandbrief Outstanding	EUR 5.4 bn	EUR 5.9 bn	EUR 6.4 bn
Cover Pool Outstanding	EUR 7.5 bn	EUR 8.6 bn	EUR 8.5 bn
OC (as % of Mortgage Portfolio)	39.93%	46.15%	32.62%
Liquid OC	EUR 200 mn	EUR 884 mn	EUR 240 mn
No. of loans	76,611	79,073	82,355
Volume weighted average in years of			
the maturity that has passed since			
the loan was granted	4.1	4.2	4.2
Total pool weighted avg. Loan-to-			
Value (LTV) ratio	54.22%	54.14%	54.00%
Payments >= 90 days overdue	0%	0%	0%
Euro denominated loans	100%	100%	100%
Euro denominated Pfandbriefe	100%	100%	100%
Property Country	100%	100%	100%
	Germany	Germany	Germany
Rating			
Moody's	Aaa	Aaa	Aaa

### Maturity Profile (as of 30 June 2016)

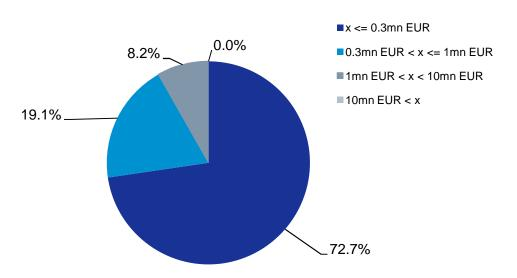




## DB Mortgage Pfandbrief Coverpool (as of 30 June 2016) Loan Size and Type of Use

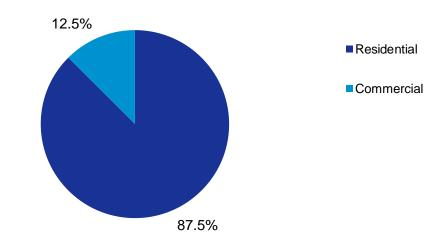
### Mortgage Loans – Size by Nominal Value

In %



### Mortgage Loans by type of use

In %



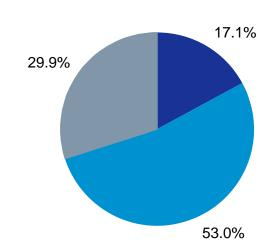


# DB Mortgage Pfandbrief Coverpool (as of 30 June 2016) Mortgage Loans by Property Type

In %

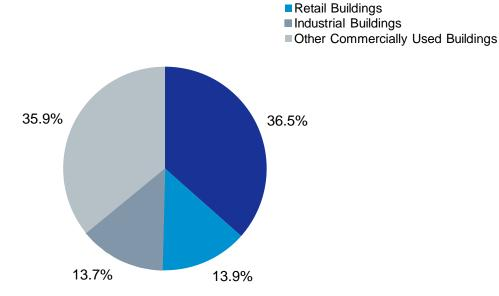
#### Mortgage Loans by Property Type (Residential)





### Mortgage Loans by Property Type (Commercial)

■ Office Buildings





# DB Mortgage Pfandbrief Coverpool (as of 30 June 2016) Focus on German prime residential mortgages

#### Mortgage Loans – Regional distribution

In %

