PB Domicile 2006-1 PLC - Investor Report

Investor Notification

Determination Date: 10/12/2020

Reference Period: 08/01/2020 to 10/31/2020

Interest Period on Notes: 08/26/2020 to 11/25/2020

Fixed EURIBOR: -0.488%

The Bank, Servicer and **Determination Agent**

Deutsche Bank AG Taunusanlage 12

60325 FRANKFURT AM MAIN

Germany

Contact Person: Peter Schmalz Christel Bicknell

Telephone: +49 (0) 5151 184857 (182489) Facsimile: +49 (0) 5151 185069

E-Mail: PB-ABS-Admin@postbank.de

Rating:

BBB+ (Standard & Poor's)

A3 (Moody's) BBB (Fitch Ratings) The Issuer

PB DOMICILE 2006-1 plc Block A Georges Quay Plaza

Georges Quay Dublin 2 Ireland

Contact Person: Eamonn Sherry

Telephone: +353 1 6806005 Facsimile: +353 1 6806050

E-Mail: eamonn.sherry@db.com

The Principal Paying Agent

BNP Paribas Securities Services

Europa-Allee 12

60327 Frankfurt am Main

Germany

Contact Person: Frank Bohlaender

Telephone: +49 (0)69 1520 5562

Facsimile: +49 (0)69 1520 5550 E-Mail: frank.bohlaender@bnpparibas.com

Rating:

A-1 (Standard & Poor's) Prime-1 (Moody's) (Fitch Ratings)

The Corporate Administrator

Vistra Alternative Investments (Ireland) Ltd

Block A, Georges Quay Plaza Georges Quay, Dublin 2

Ireland

Contact Person: Eimir McGrath

Telephone: +353 1 6806016 Facsimile: +353 1 6806050 E-Mail: eimir.mcgrath@vistra.com The Trustee

Deloitte GmbH Wirtschaftsprüfungsgesellschaft Rosenheimer Platz 4

81669 Munich Germany

Contact Person: Ulrich Lotz

Telephone: +49 (0)211 87722375 Facsimile: +49 (0)211 87722441 E-Mail: ulotz@deloitte.de

Rating Agency

Fitch Ratings Ltd. Eldon House, Eldon Street London EC2M 7UA United Kingdom

Contact Person: Charlotte Eady

Telephone: +44 (0)20 7417 3523 Facsimile: +44 (0)20 7417 6262

E-Mail: charlotte.eady@fitchratings.com

Rating Agency

Moody's Investor Service An der Welle 5

60322 Frankfurt am Main

Germany

Contact Person: Martin Lenhard

Telephone: +49 (0)69 70730743 Facsimile: +49 (0)69 70730843

E-Mail: martin.lenhard@moodys.com

Rating Agency

Standard & Poor's Ratings Services 20 Canada Square, Canary Wharf

London E14 5LH United Kingdom

Contact Person: Viktor Milev

> Telephone: +44 (0)20 7176 3569 Facsimile: +44 (0)20 7176 3598

E-Mail: viktor milev@standardandpoors.com

Early Redemption Notification

Reason for Early Redemption: Loss Guarantee Termination falling in November 2011 (Time Call) Section 12.1 Early Redemption by the Issuer-Loss Guarantee Termination

Section 12.2 Early Redemption by the Issuer-Deferred Redemption

Investor Notification

Key Characteristics	Current	Initial
Number of Reference Claims (Hauptvertragsnummern):	4,566	19,510
Number of Loan Parts (Vertragsnummern):	8,573	41,394
Number of Borrowers:	4,553	19,401
Number of Properties:	4,571	19,510
Current Principal Balance (in Euro):	313,262,253.60	2,511,131,720.59
Weighted Average Interest Rate:	3.15%	5.32 %
Weighted Average Remaining Term to Next Interest Reset Date in Months (ignoring zero values / not available):	55.22	82.00
Weighted Average LTV:	56.04%	80.83%
Weighted Average Seasoning (in Months):	215.43	53.77

Reference Claim Information

Original Number of Reference Claims:		19,510
Repaid Reference Claims prior to this Period:	14,585	
Removed Reference Claims prior to this Period:	85	
Liquidated Reference Claims prior to this Period:	159	
Beginning Number of Reference Claims:		4,681
Number of Reference Claims paid in full:	114	
Number of Removed Reference Claims:	0	
Number of Liquidated Reference Claims:	1	
Ending Number of Reference Claims:		4,566

Remittance Distribution Data

	2,511,131,720.59	
2,170,410,597.83		
9,013,526.94		
7,124,821.43		
	324,582,774.39	
11,239,303.15		
367,569.09		
0.00		
0.00		
37,996.87		
	11,277,300.02	
43,220.77		
0.00		
	313,262,253.60	
14.64%		
	9,013,526.94 7,124,821.43 11,239,303.15 367,569.09 0.00 0.00 37,996.87 43,220.77 0.00	2,170,410,597.83 9,013,526.94 7,124,821.43 324,582,774.39 11,239,303.15 367,569.09 0.00 0.00 37,996.87 11,277,300.02 43,220.77 0.00 313,262,253.60

^(*) As Late Recoveries diminish the Realised Losses prior to this Period.

Delinquency Profile

	Number of Reference Claims	Principal Delinguent	Principal Outstanding
0 days	86	108,021.24	6,867,152.28
1 - 29 days	2	743.78	132,287.24
30 - 59 days	11	205,316.33	610,730.92
60 - 89 days	8	44,978.71	638,568.75
Aggregated Delinquencies < 90 days	107	359,060.06	8,248,739.19
90 - 119 days	2	3,159.29	176,442.36
120 - 149 days	2	117,700.22	197,343.60
150 - 179 days	2	3,489.65	264,265.60
>= 180 days	20	464,157.64	1,398,649.88
Aggregated Delinquencies >= 90 days	26	588,506.80	2,036,701.44
Aggregated Delinquencies Overall:	133	947,566.86	10,285,440.63

⁻Technical delinquencies, resulting from a divergence of credit and debit bookings, are corrected, thus not being considered here .-

08/01/2020 to 10/31/2020 **Collection Period: All Amounts in Euro** 10/12/2020 **Determination Date:**

11/13/2020 **Delivery to Trustee: Trustee Confirmation:**

11/19/2020

Payment Date: 11/26/2020

Early Redemption Date: 11/28/2011

Non Compliant Reference Claims

	Number of Reference Claims	Principal Outstanding
Non Compliances in Current Period	0	0.00
Non Compliances from older Periods	85	9,013,526.94
	85	9,013,526.94

Excess Spread

Excess Spread Amount in Current Period:	423,909.23
Realised Losses in Current Period:	-43,220.77
Extinction of Excess Spread:	-380,688.46
Excess Spread as of End of Payment Date:	0.00

Aggregated Reference Claim Information

	Aggregated Balance	Number of Reference Claims
Total of Repaid Reference Claims	2,181,687,897.85	14,699
Total of Removed Reference Claims	9,013,526.94	85
Total Principal Balance of Liquidated Reference Claims	15,202,670.11	160
Total Realised Losses:	7,168,042.20	

Credit Event Profile

	Number of Reference Claims	Principal Delinquent	Principal Outstanding	Principal Outstanding at Credit Event
Credit Events in Current Period	4	145,534.34	295,484.68	295,484.68
Credit Events from older Periods excluding Reference Claims repaid to zero	262	528,366.87	21,953,565.29	31,240,383.73
Thereof Normal Performing Again (*)	242	86,273.18	20,261,788.37	29,240,912.89
	266	673,901.21	22,249,049.97	31,535,868.41

^(*) Loans with months in arrears below 3 and no bankruptcy flag.

Remittance Realised Loss

Remittance Realised Loss	Number of Reference Claims:	EUR
Current Principal Balance of Reference Claims Liquidated in Current Period:	1	105,218.52
Accrued Interest:		55.755,86
Principal Foregone:		0,00
Liquidation Proceeds (excl. Prior Liens): (*)		-117,873.26
Related Enforcement Costs:		119,65
Current Period Realised Loss:	1	43,220.77

^(*) in general, the Liquidation Proceeds of a Reference Claim are credited before a Loss Notice can be given. That is why it is possible, that Liquidation Proceeds had already been collected and allocated as 'Received Principal' in the previous Reporting Period without highlighting them as Liquidation Proceeds. Unlike we do on Page 2, we display these already collected amounts here again in order to show the entire amount of Liquidation Proceeds for the relevant Reference Claims.

Overdue Reference Claims

	Number of Reference Claims		Outstanding Amount	
Total of Overdue Reference Claims:	148	161,085.95	12,069,621.07	_

 Collection Period:
 08/01/2020 to 10/31/2020

 Determination Date:
 10/12/2020 to 10/31/2020

All Amounts in Euro

Delivery to Trustee: 11/13/2020

Trustee Confirmation: 11/19/2020 **Payment Date:** 11/26/2020

Early Redemption Date: 11/28/2011

Distribution Summary

Statement to CLN Noteholders Currency: Euro

Class	Original Face Value	Beginning Certificate Balance	Current Net Interest Rate*	Principal Distribution ** / ***	Interest Distribution ***/****	Total Payment / Early Redemption	Principal Loss	Class Principal Amount after Distribution	ISIN		tch Current	Mo	f the Notes ody's Current		& P Current
Class A1+	500,000.00	0.00	-0.328%	0.00	0.00	0.00	0.00	0.00	DE000A0GYFH9	-	-	-	-	-	-
Class A2+	500,000.00	0.00	-0.328%	0.00	0.00	0.00	0.00	0.00	DE000A0GYGU0	-	-	-	-	-	-
Class B	65,800,000.00	0.00	-0.288%	0.00	0.00	0.00	0.00	0.00	DE000A0GYFJ5	-	-	-	-	-	-
Class C	51,500,000.00	0.00	-0.128%	0.00	0.00	0.00	0.00	0.00	DE000A0GYFK3	-	-	-	-	-	-
Class D	48,900,000.00	0.00	0.262%	0.00	0.00	0.00	0.00	0.00	DE000A0GYFL1	-	-	-	-	-	-
Class E	15,400,000.00	11,996,937.99	1.762%	308,005.38	54,020.12	362,025.50	0.00	11,688,932.61	DE000A0GYFM9	BB	В	Baa3	Ba2	BB	NR
Totals	182,600,000.00	11,996,937.99		308,005.38	54,020.12	362,025.50	0.00	11,688,932.61							

^{*} interest period for 92 days from 08/26/2020 to 11/25/2020 (both inclusive) is based on 3-Months Euribor at 08/24/2020 -0.488%

Triggers:

- 1) Time Call: 11/28/2011
- 2) Clean up call: Reduction of Aggregate Principal Balance to less than 10% of the Initial Aggregate Principal Balance, currently 12.47%
- 3) Occurance of a Regulatory Event
- 4) Occurance of a Tax Event
- 5) Termination of the Loss Guarantee
- 6) Non-compliance of Servicer

 Collection Period:
 08/01/2020 to 10/31/2020

 Determination Date:
 10/12/2020

All Amounts in Euro

 Delivery to Trustee:
 11/13/2020

 Trustee Confirmation:
 11/19/2020

 Payment Date:
 11/26/2020

 Early Redemption Date:
 11/28/2011

^{**} The reduction of the Class E - Note is calculated as the Excess of A over B: A) the Certificate Balance at the beginning of the period plus (Excess Spread Amount minus Realised Losses) plus Late Recoveries over B) the Outstanding Amount of Overdues.

^{*** &}quot;Interest Distribution" and "Principal Distribution" payments rounded to two decimals on a per note basis.

^{****} for calculation of interest, the actual numbers of the interest period is divided by 360

Distribution of Interest

Statement to CLN Noteholders Cu

Currency: Euro

Class	Original Face Value	Beginning Certificate Balance	Number of Notes	Fixed / Floating	Spread over 3M-EURIBOR	Current Net Interest Rate *	Unpaid Interest	Current Accrued Interest Per Note		Legal Maturity Date
Class A1+	500,000.00	0.00	10	Floating	0.160	-0.328%	0.00	0.00	0.00	11/26/2052
Class A2+	500,000.00	0.00	10	Floating	0.160	-0.328%	0.00	0.00	0.00	11/26/2052
Class B	65,800,000.00	0.00	658	Floating	0.200	-0.288%	0.00	0.00	0.00	11/26/2052
Class C	51,500,000.00	0.00	515	Floating	0.360	-0.128%	0.00	0.00	0.00	11/26/2052
Class D	48,900,000.00	0.00	489	Floating	0.750	0.262%	0.00	0.00	0.00	11/26/2052
Class E	15,400,000.00	11,996,937.99	154	Floating	2.250	1.762%	0.00	350.78	54,020.12	11/26/2052
Totals	182,600,000.00	11,996,937.99							54,020.12	

^{*} interest period for 92 days from 08/26/2020 to 11/25/2020 (both inclusive) is based on 3-Months Euribor at 08/24/2020 -0.488%

Collection Period: 08/01/2020 to 10/31/2020

 Determination Date:
 10/12/2020

 Delivery to Trustee:
 11/13/2020

 Trustee Confirmation:
 11/19/2020

 Payment Date:
 11/26/2020

Early Redemption Date: 11/28/2011

All Amounts in Euro

^{** &}quot;Total Interest Distribution" payments rounded to two decimals on a per note basis.

^{***} for calculation of interest, the actual numbers of the interest period is divided by 360

Distribution of Principal

Statement to CLN Noteholders

Currency: Euro

Class	Original	Beginning	O	Principal	Principal Distribution /	Loss	Unjustified	Ending	C	redit Enhanceme	nt
	Face Value	Certificate Balance	of Notes	Repayment on Reference Claims	Early Redemption * / **	Allocation	Loss Allocation	Certificate Balance	Original	Beginning of Period	Ending of Period
Class A1+	500,000.00	0.00	10	0.00	0.00	0.00	0.00	0.00	9.60%	0.00%	0.00%
Class A2+	500,000.00	0.00	10	0.00	0.00	0.00	0.00	0.00	7.23%	0.00%	0.00%
Class B	65,800,000.00	0.00	658	0.00	0.00	0.00	0.00	0.00	4.61%	0.00%	0.00%
Class C	51,500,000.00	0.00	515	0.00	0.00	0.00	0.00	0.00	2.56%	0.00%	0.00%
Class D	48,900,000.00	0.00	489	0.00	0.00	0.00	0.00	0.00	0.61%	3.70%	3.73%
Class E	15,400,000.00	11,996,937.99	154	0.00	308,005.38	0.00	0.00	11,688,932.61	Excess Spread	Excess Spread	Excess Spread
Totals	182,600,000.00	11,996,937.99		0.00	308,005.38	0.00	0.00	11,688,932.61			

^{*} The reduction of the Class E - Note is calculated as the Excess of A over B: A) the Certificate Balance at the beginning of the period plus (Excess Spread Amount minus Realised Losses) Late Recoveries over B) the Outstanding Amount of Overdues.

plus

Collection Period: 08/01/2020 to 10/31/2020

 Determination Date:
 10/12/2020

 Delivery to Trustee:
 11/13/2020

 Trustee Confirmation:
 11/19/2020

 Payment Date:
 11/26/2020

Early Redemption Date: 11/28/2011

All Amounts in Euro

^{** &}quot;Principal Distribution" payments rounded to two decimals on a per note basis.

Original Principal Balance

Loan Balance	Number of Reference Claims	Number of Reference Claims (%)	Current Principal Balance	Current Principal Balance (%)	Weighted Average LTV	Percentage East	Percentage West
]0 - 50,000]	137	3.00%	2,645,712.24	0.84%	39.15%	44.91%	55.09%
]50,000 - 100,000]	1,181	25.87%	45,178,431.49	14.42%	50.83%	41.74%	58.26%
]100,000 - 150,000]	1,511	33.09%	95,792,735.91	30.58%	56.26%	47.95%	52.05%
]150,000 - 200,000]	1,087	23.81%	91,797,720.08	29.30%	58.48%	40.00%	60.00%
]200,000 - 250,000]	426	9.33%	46,534,243.83	14.85%	59.13%	27.81%	72.19%
]250,000 - 300,000]	140	3.07%	17,002,086.27	5.43%	53.45%	15.69%	84.31%
]300,000 - 350,000]	43	0.94%	6,146,203.51	1.96%	57.08%	24.82%	75.18%
]350,000 - 400,000]	19	0.42%	3,385,050.64	1.08%	54.07%	11.42%	88.58%
]400,000 - 450,000]	8	0.18%	1,794,470.59	0.57%	51.60%	17.10%	82.90%
]450,000 - 500,000]	7	0.15%	1,267,989.07	0.40%	32.96%	0.00%	100.00%
]500,000 - 750,000]	6	0.13%	1,138,072.25	0.36%	39.73%	13.49%	86.51%
]1,000,000 -	1	0.02%	579,537.72	0.19%	38.16%	0.00%	100.00%
	4,566	100.00%	313,262,253.60	100.00%	56.04%	38.52%	61.48%

10,225.84 Minimum: 1,278,229.70 Maximum:

Average: 140,438.10 Original Average: 137,824.53

Collection Period: 08/01/2020 to 10/31/2020 **All Amounts in Euro Determination Date:** 10/12/2020

Delivery to Trustee: 11/13/2020 **Trustee Confirmation:** 11/19/2020 **Payment Date:**

Early Redemption Date: 11/28/2011

11/26/2020

Current Principal Balance

Loan Balance	Number of Reference Claims	Number of Reference Claims (%)	Current Principal Balance	Current Principal Balance (%)	Weighted Average LTV	Percentage East	Percentage West
]0 - 50,000]	1,841	40.32%	50,693,735.52	16.18%	30.43%	42.36%	57.64%
]50,000 - 100,000]	1,752	38.37%	128,647,619.02	41.07%	52.54%	44.05%	55.95%
]100,000 - 150,000]	723	15.83%	87,102,465.87	27.80%	66.53%	36.19%	63.81%
]150,000 - 200,000]	189	4.14%	31,889,747.69	10.18%	74.30%	27.19%	72.81%
]200,000 - 250,000]	45	0.99%	9,903,918.75	3.16%	76.16%	17.86%	82.14%
]250,000 - 300,000]	7	0.15%	1,859,686.44	0.59%	76.85%	14.52%	85.48%
]300,000 - 350,000]	7	0.15%	2,212,299.51	0.71%	60.04%	13.87%	86.13%
]350,000 - 400,000]	1	0.02%	373,243.08	0.12%	97.33%	0.00%	100.00%
]500,000 - 750,000]	1	0.02%	579,537.72	0.19%	38.16%	0.00%	100.00%
	4,566	100.00%	313,262,253.60	100.00%	56.04%	38.52%	61.48%

Minimum: 44.56 Maximum: 579,537.72

68,607.59 137,824.53 Average: Original Average:

Collection Period: 08/01/2020 to 10/31/2020 **Determination Date:** 10/12/2020 **Delivery to Trustee:** 11/13/2020 **Trustee Confirmation:** 11/19/2020 11/26/2020 **Payment Date:** Early Redemption Date: 11/28/2011

All Amounts in Euro

Current LTAV

LTAV (%)	Number of Reference Claims	Number of Reference Claims (%)	Current Principal Balance	Current Principal Balance (%)	Weighted Average LTV	Percentage East	Percentage West
]00.00 - 10.00]	369	8.08%	4,279,640.56	1.37%	7.31%	31.70%	68.30%
]10.00 - 20.00]	506	11.08%	13,591,200.28	4.34%	15.85%	33.77%	66.23%
]20.00 - 30.00]	547	11.98%	23,662,413.49	7.55%	25.31%	34.64%	65.36%
]30.00 - 40.00]	613	13.43%	35,555,587.81	11.35%	35.17%	37.56%	62.44%
]40.00 - 50.00]	670	14.67%	49,144,073.62	15.69%	45.10%	40.93%	59.07%
]50.00 - 60.00]	641	14.04%	54,237,173.16	17.31%	55.15%	44.07%	55.93%
]60.00 - 65.00]	247	5.41%	22,991,203.22	7.34%	62.56%	39.80%	60.20%
]65.00 - 70.00]	241	5.28%	24,228,837.49	7.73%	67.47%	42.22%	57.78%
]70.00 - 75.00]	217	4.75%	23,435,507.30	7.48%	72.71%	41.71%	58.29%
]75.00 - 80.00]	153	3.35%	17,236,442.68	5.50%	77.27%	37.70%	62.30%
]80.00 - 85.00]	106	2.32%	12,419,919.93	3.96%	82.13%	34.48%	65.52%
]85.00 - 90.00]	84	1.84%	10,124,161.98	3.23%	87.77%	33.47%	66.53%
]90.00 - 95.00]	60	1.31%	7,228,967.03	2.31%	92.52%	34.69%	65.31%
]95.00 - 100.00]	47	1.03%	6,458,119.89	2.06%	97.67%	28.65%	71.35%
]100.00 - 105.00]	29	0.64%	3,833,521.92	1.22%	102.65%	17.57%	82.43%
]105.00 - 110.00]	17	0.37%	2,062,285.34	0.66%	107.22%	19.72%	80.28%
]110.00 - 115.00]	14	0.31%	2,016,804.05	0.64%	112.39%	9.02%	90.98%
]115.00-	5	0.11%	756,393.85	0.24%	122.07%	29.22%	70.78%
	4,566	100.00%	313,262,253.60	100.00%	56.04%	38.52%	61.48%

0.02% Minimum: Maximum: 126.54%

56.04% 80.83% Weighted Average: **Original Weighted Average:**

Collection Period: 08/01/2020 to 10/31/2020 **Determination Date:** 10/12/2020

Delivery to Trustee: Trustee Confirmation: Payment Date:

11/13/2020 11/19/2020

11/26/2020 Early Redemption Date: 11/28/2011

All Amounts in Euro

Current Interest Rates

Interest Rate (%)	Number of Loan Parts	Number of Loan Parts (%)	Current Principal Balance	Current Principal Balance (%)	Weighted Average LTV	Percentage East	Percentage West
]0.00 - 3.00]	4,176	48.71%	145,496,127.14	46.45%	53.44%	32.79%	67.21%
]3.00 - 3.50]	1,251	14.59%	45,488,546.69	14.52%	56.83%	40.35%	59.65%
]3.50 - 4.00]	1,246	14.53%	49,976,181.64	15.95%	58.88%	38.52%	61.48%
]4.00 - 4.50]	719	8.39%	27,951,544.21	8.92%	59.33%	39.22%	60.78%
]4.50 - 5.00]	533	6.22%	19,563,945.46	6.25%	57.22%	53.45%	46.55%
]5.00 - 5.50]	451	5.26%	17,192,542.26	5.49%	58.49%	58.44%	41.56%
]5.50 - 6.00]	171	1.99%	6,743,906.06	2.15%	61.63%	49.85%	50.15%
]6.00 - 6.50]	23	0.27%	789,088.32	0.25%	62.87%	63.98%	36.02%
]6.50 - 7.00]	3	0.03%	60,371.82	0.02%	41.27%	52.71%	47.29%
	8,573	100.00%	313,262,253.60	100.00%	56.04%	38.52%	61.48%

Minimum: 0.50%
Maximum: 6.65%

Weighted Average: 3.15% Original Weighted Average: 5.32 %

 Collection Period:
 08/01/2020 to 10/31/2020

 Determination Date:
 10/12/2020

All A

 Delivery to Trustee:
 11/13/2020

 Trustee Confirmation:
 11/19/2020

 Payment Date:
 11/26/2020

 Early Redemption Date:
 11/28/2011

All Amounts in Euro

Original Term to Next Interest Reset Date

Original Term to Next Interest Reset Date (Months)	Number of Loan Parts	Number of Loan Parts (%)	Current Principal Balance	Current Principal Balance (%)	Weighted Average Interest Rate	Weighted Average LTV	Percentage East	Percentage West
]84-96]	1	0.01%	28,899.70	0.01%	4.56%	32.04%	0.00%	100.00%
]168-180]	2	0.02%	72,471.94	0.02%	2.62%	77.10%	0.00%	100.00%
]180-192]	25	0.29%	746,090.47	0.24%	3.43%	72.98%	44.88%	55.12%
]192-204]	81	0.94%	2,394,470.82	0.76%	4.50%	56.07%	74.21%	25.79%
]204-216]	256	2.99%	9,032,441.37	2.88%	3.99%	60.97%	48.92%	51.08%
]216-228]	388	4.53%	15,122,589.68	4.83%	3.79%	61.79%	51.33%	48.67%
]228-240]	2,780	32.43%	105,231,517.76	33.59%	3.51%	59.54%	46.03%	53.97%
]240-252]	1,459	17.02%	50,311,829.10	16.06%	3.36%	55.28%	24.53%	75.47%
]252-264]	197	2.30%	6,898,655.57	2.20%	2.66%	54.24%	30.53%	69.47%
]264-276]	192	2.24%	6,618,206.87	2.11%	2.81%	54.87%	23.86%	76.14%
]276-288]	216	2.52%	7,302,377.83	2.33%	2.66%	50.45%	35.20%	64.80%
]288-300]	814	9.49%	29,637,869.52	9.46%	2.98%	55.91%	42.49%	57.51%
]300-312]	571	6.66%	21,873,919.25	6.98%	2.87%	52.15%	23.17%	76.83%
]312-324]	150	1.75%	5,715,708.67	1.82%	2.39%	53.82%	38.40%	61.60%
]324-336]	153	1.78%	4,909,265.82	1.57%	2.68%	45.28%	28.51%	71.49%
]336-348]	146	1.70%	5,564,632.51	1.78%	2.43%	48.81%	50.67%	49.33%
]348-360]	443	5.17%	16,712,158.03	5.33%	2.29%	47.94%	39.94%	60.06%
]360-372]	246	2.87%	8,837,103.60	2.82%	2.31%	48.92%	36.97%	63.03%
]372-384]	34	0.40%	1,127,992.93	0.36%	2.27%	56.94%	32.79%	67.21%
]384-396]	30	0.35%	1,121,995.51	0.36%	2.58%	60.74%	45.60%	54.40%
]396-408]	22	0.26%	958,953.57	0.31%	2.35%	65.20%	59.58%	40.42%
]408-	187	2.18%	6,668,269.85	2.13%	2.28%	50.35%	27.60%	72.40%
Not Available	180	2.10%	6,374,833.23	2.03%	2.04%	56.27%	31.95%	68.05%

Collection Period: 08/01/2020 to 10/31/2020

 Determination Date:
 10/12/2020

 Delivery to Trustee:
 11/13/2020

 Trustee Confirmation:
 11/19/2020

 Payment Date:
 11/26/2020

 Early Redemption Date:
 11/28/2011

All Amounts in Euro

Investor Notification

PB Domicile 2006-1

8,573	100.00%	313,262,253.60	100.00%	3.15%	56.04%	38.52%	61.48%
0,3/3	100.0070	313,202,233.00	100.0070	3.1570	30.0470	30.3270	01.4070

Minimum*: 85.10 Maximum: 542.00

Weighted Average*: 269.39 Original Weighted Average*: 136.07

 Collection Period:
 08/01/2020
 to 10/31/2020

 Determination Date:
 10/12/2020
 * **
 All Amounts in Euro

 Delivery to Trustee:
 11/13/2020
 * **
 Reference Pool Servicer: Deutsche Bank AG

 Trustee Confirmation:
 11/19/2020
 * **
 * **

 Payment Date:
 11/26/2020

 Early Redemption Date:
 11/28/2011

^{*} ignoring zero values / not available

Remaining Term to Next Interest Reset Date

Remaining Term to Next Interest Reset Date (Months)	Number of Loan Parts	Number of Loan Parts (%)	Current Principal Balance	Current Principal Balance (%)	Weighted Average Interest Rate	Weighted Average LTV	Percentage East	Percentage West
Next Reset Not Available	223	2.60%	7,801,957.09	2.49%	2.29%	57.24%	32.95%	67.05%
]00-12]	692	8.07%	21,235,001.00	6.78%	4.21%	57.06%	48.34%	51.66%
]12-24]	858	10.01%	27,596,995.19	8.81%	3.84%	54.77%	45.63%	54.37%
]24-36]	1,534	17.89%	54,907,984.27	17.53%	3.35%	57.09%	42.61%	57.39%
]36-48]	1,928	22.49%	68,635,509.17	21.91%	3.32%	55.54%	40.19%	59.81%
]48-60]	1,079	12.59%	40,437,345.61	12.91%	2.94%	58.17%	32.15%	67.85%
]60-72]	342	3.99%	11,858,941.22	3.79%	2.55%	50.00%	25.96%	74.04%
]72-84]	277	3.23%	11,134,854.90	3.55%	2.62%	51.89%	26.24%	73.76%
]84-96]	482	5.62%	19,623,365.67	6.26%	2.80%	53.77%	31.78%	68.22%
]96-108]	537	6.26%	22,154,240.41	7.07%	2.69%	53.60%	41.76%	58.24%
]108-120]	339	3.95%	14,582,228.78	4.65%	2.28%	60.48%	31.40%	68.60%
]120-132]	43	0.50%	2,097,014.47	0.67%	2.90%	52.56%	32.18%	67.82%
]132-144]	63	0.73%	2,622,058.40	0.84%	3.07%	55.14%	45.56%	54.44%
]144-156]	59	0.69%	2,735,990.87	0.87%	3.00%	64.26%	38.07%	61.93%
]156-168]	60	0.70%	2,758,547.51	0.88%	2.49%	58.34%	31.85%	68.15%
]168-180]	45	0.52%	2,369,046.88	0.76%	2.16%	65.61%	51.46%	48.54%
]180-192]	4	0.05%	209,108.80	0.07%	3.22%	63.34%	45.15%	54.85%
]192-204]	3	0.03%	110,574.63	0.04%	2.16%	83.34%	0.00%	100.00%
]216-228]	3	0.03%	174,002.54	0.06%	2.13%	61.91%	56.35%	43.65%
]252-264]	2	0.02%	217,486.19	0.07%	3.89%	48.77%	0.00%	100.00%
	8,573	100.00%	313,262,253.60	100.00%	3.15%	56.04%	38.52%	61.48%

Minimum*: 1.00 Maximum: 261.00

Weighted Average*: 55.22 Original Weighted Average*: 82.21

 Collection Period:
 08/01/2020
 to 10/31/2020

 Determination Date:
 10/12/2020
 **

 Delivery to Trustee:
 11/13/2020
 **

Trustee Confirmation: 11/19/2020 **Payment Date:** 11/26/2020

Early Redemption Date: 11/28/2011

^{*} ignoring zero values / not available

Loan Seasoning

Percentage West	Percentage East	Weighted Average LTV	Current Principal Balance (%)	Current Principal Balance	Number of Reference Claims (%)	Number of Reference Claims	Loan Seasoning (Months)
65.80%	34.20%	62.58%	23.52%	73,689,173.85	20.26%	925]180-192]
58.04%	41.96%	57.24%	31.10%	97,435,140.09	28.69%	1,310]192-204]
59.88%	40.12%	57.27%	15.91%	49,832,934.56	14.72%	672]204-216]
57.61%	42.39%	56.14%	7.58%	23,742,806.26	7.49%	342]216-228]
53.55%	46.45%	53.19%	4.32%	13,519,254.14	4.62%	211]228-240]
60.86%	39.14%	50.37%	3.53%	11,065,968.77	3.92%	179]240-252]
67.50%	32.50%	42.49%	3.64%	11,397,976.46	5.19%	237]252-264]
75.22%	24.78%	42.94%	3.36%	10,512,074.58	5.37%	245]264-276]
65.00%	35.00%	37.72%	0.93%	2,911,342.69	1.47%	67]276-288]
66.37%	33.63%	40.47%	1.50%	4,713,053.24	1.99%	91]288-300]
63.38%	36.62%	42.06%	0.97%	3,025,962.51	1.01%	46]300-312]
48.96%	51.04%	46.94%	1.43%	4,469,744.63	1.91%	87]312-324]
55.35%	44.65%	40.55%	0.91%	2,841,399.52	1.25%	57]324-336]
86.03%	13.97%	38.02%	0.32%	1,007,902.00	0.46%	21]336-348]
63.46%	36.54%	70.25%	0.17%	540,031.27	0.24%	11]348-360]
97.94%	2.06%	77.30%	0.32%	1,000,429.46	0.35%	16]360-372]
100.00%	0.00%	42.54%	0.19%	581,386.80	0.37%	17]372-384]
100.00%	0.00%	27.68%	0.12%	374,319.27	0.33%	15]384-396]
100.00%	0.00%	8.23%	0.01%	22,200.97	0.07%	3]396-408]
100.00%	0.00%	33.27%	0.07%	222,036.70	0.15%	7]408-420]
100.00%	0.00%	48.88%	0.11%	357,115.83	0.15%	7	
61.48%	38.52%	56.04%	100.00%	313,262,253.60	100.00%	4,566	

Minimum: 184.52 Maximum: 455.29

Weighted Average: 215.43 Original Weighted Average: 53.77

Collection Period: 08/01/2020 to 10/31/2020

 Determination Date:
 10/12/2020

 Delivery to Trustee:
 11/13/2020

 Trustee Confirmation:
 11/19/2020

 Payment Date:
 11/26/2020

Early Redemption Date: 11/28/2011

All Amounts in Euro

Early Redemption Date: 11/28/2011

Loan Purpose

Loan Purpose	Number of Loan Parts	Number of Loan Parts (%)	Current Principal Balance	Current Principal Balance (%)	Weighted Average LTV	Percentage East	Percentage West
New Construction	2,939	34.28%	119,767,618.72	38.23%	56.10%	57.21%	42.79%
Purchase Of Existing Building	2,881	33.61%	97,521,951.21	31.13%	59.96%	18.70%	81.30%
Purchase Of Newly Constructed Building	899	10.49%	34,919,600.86	11.15%	55.63%	30.17%	69.83%
Refinance (external)	879	10.25%	34,216,472.26	10.92%	51.21%	35.56%	64.44%
Purchase Of Existing Building Including Modernisation	316	3.69%	9,741,699.52	3.11%	56.73%	49.33%	50.67%
Other Non-Commercial Use	348	4.06%	8,668,304.52	2.77%	41.31%	18.55%	81.45%
Purchase Of Existing Building including Refurbishment	87	1.01%	2,585,612.37	0.83%	56.73%	62.54%	37.46%
Modernisation	94	1.10%	2,232,174.86	0.71%	38.39%	65.20%	34.80%
Conversion/Modification	56	0.65%	1,538,173.67	0.49%	39.73%	45.53%	54.47%
Purchase Of Existing Building with Supplemental Unit	18	0.21%	583,228.64	0.19%	34.01%	40.86%	59.14%
Refinance (internal)	22	0.26%	543,896.68	0.17%	56.08%	17.61%	82.39%
Supplemental Unit / Addition to Existing Building	18	0.21%	526,479.62	0.17%	41.60%	62.27%	37.73%
Refurbishment	13	0.15%	317,919.69	0.10%	44.63%	94.74%	5.26%
Prolongation	1	0.01%	68,887.85	0.02%	27.72%	100.00%	0.00%
Purchase Of Newly Constructed Building with Supplemental Unit	1	0.01%	30,151.15	0.01%	36.40%	0.00%	100.00%
Other	1	0.01%	81.98	0.00%	0.06%	0.00%	100.00%
	8,573	100.00%	313,262,253.60	100.00%	56.04%	38.52%	61.48%

Collection Period:	08/01/2020 to 10/31/2020	All Amounts in Euro	
Determination Date:	10/12/2020	All Alliquitts in Euro	
Delivery to Trustee:	11/13/2020	Referenc	e Pool Servicer: Deutsche Bank AG
Trustee Confirmation:	11/19/2020		
Payment Date:	11/26/2020		

Page 15 of 25

Occupancy Status

Occupancy Status	Number of Reference Claims	Number of Reference Claims (%)	Current Principal Balance	Current Principal Balance (%)	Weighted Average LTV	Percentage East	Percentage West
Owner-occupied	4,039	88.46%	281,323,565.77	89.80%	57.66%	40.08%	59.92%
Non-owner occupied	324	7.10%	20,569,241.19	6.57%	43.57%	21.23%	78.77%
Combined Usage	203	4.45%	11,369,446.64	3.63%	38.44%	31.35%	68.65%
	4,566	100.00%	313,262,253.60	100.00%	56.04%	38.52%	61.48%

Region of Property by Postal Code

Region of Property by Postal Code (First Digit)	Number of Reference Claims	Number of Reference Claims (%)	Current Principal Balance	Current Principal Balance (%)	Weighted Average LTV	Percentage East	Percentage West
0	638	13.97%	40,042,160.64	12.78%	55.86%	100.00%	0.00%
1	930	20.37%	60,736,394.92	19.39%	53.83%	85.49%	14.51%
2	573	12.55%	41,565,209.34	13.27%	57.45%	6.59%	93.41%
3	701	15.35%	47,810,368.45	15.26%	55.78%	36.15%	63.85%
4	442	9.68%	30,442,674.17	9.72%	58.98%	0.00%	100.00%
5	511	11.19%	36,254,026.87	11.57%	55.82%	0.00%	100.00%
6	203	4.45%	15,380,315.16	4.91%	56.16%	0.00%	100.00%
7	231	5.06%	16,216,959.92	5.18%	57.33%	0.00%	100.00%
8	109	2.39%	8,165,455.05	2.61%	54.57%	0.00%	100.00%
9	228	4.99%	16,648,689.08	5.31%	56.18%	52.20%	47.80%
	4,566	100.00%	313,262,253.60	100.00%	56.04%	38.52%	61.48%

Note: If Property Postal Code is unknown, Borrower Postal Code is used instead.

Collection Period: 08/01/2020 to 10/31/2020

 Determination Date:
 10/12/2020

 Delivery to Trustee:
 11/13/2020

 Trustee Confirmation:
 11/19/2020

 Payment Date:
 11/26/2020

Early Redemption Date: 11/28/2011

All Amounts in Euro

Prior Liens

Prior Liens	Number of Reference Claims	Number of Reference Claims (%)	Current Principal Balance	Current Principal Balance (%)	Total Amount of Prior Liens	Weighted Average LTV	Percentage East	Percentage West
Yes	184	4.03%	9,046,253.64	2.89%	14,086,511.81	56.96%	33.28%	66.72%
No	4,382	95.97%	304,215,999.96	97.11%	0.00	56.01%	38.68%	61.32%
	4,566	100.00%	313,262,253.60	100.00%	14,086,511.81	56.04%	38.52%	61.48%

Employment Status

Employment Status	Number of Reference Claims	Number of Reference Claims (%)	Current Principal Balance	Current Principal Balance (%)	Weighted Average LTV	Percentage East	Percentage West
Employed	4,168	91.28%	285,292,098.77	91.07%	56.36%	38.25%	61.75%
Self-Employed	398	8.72%	27,970,154.83	8.93%	52.79%	41.28%	58.72%
	4,566	100.00%	313,262,253.60	100.00%	56.04%	38.52%	61.48%

Loan Type

Loan Type	Number of Loan Parts	Number of Loan Parts (%)	Current Principal Balance	Current Principal Balance (%)	Weighted Average LTV	Percentage East	Percentage West
Fixed Interest Rate for 3 Months	181	2.11%	6,413,121.46	2.05%	56.21%	32.46%	67.54%
Fixed Interest Rate	8,392	97.89%	306,849,132.14	97.95%	56.03%	38.65%	61.35%
	8,573	100.00%	313,262,253.60	100.00%	56.04%	38.52%	61.48%

Collection Period: 08/01/2020 to 10/31/2020

Determination Date:10/12/2020Delivery to Trustee:11/13/2020Trustee Confirmation:11/19/2020Payment Date:11/26/2020

Early Redemption Date: 11/28/2011

All Amounts in Euro

Interest Payment Frequency

Interest Payment Frequency	Number of Loan Parts	Number of Loan Parts (%)	Current Principal Balance	Current Principal Balance (%)	Weighted Average LTV	Percentage East	Percentage West
Monthly	8,369	97.62%	307,636,796.74	98.20%	56.10%	38.83%	61.17%
Quarterly	204	2.38%	5,625,456.86	1.80%	52.69%	21.95%	78.05%
	8,573	100.00%	313,262,253.60	100.00%	56.04%	38.52%	61.48%

Principal Payment Frequency

Trustee Confirmation:

Early Redemption Date: 11/28/2011

Payment Date:

11/19/2020 11/26/2020

Principal Payment Frequency	Number of Loan Parts	Number of Loan Parts (%)	Current Principal Balance	Current Principal Balance (%)	Weighted Average LTV	Percentage East	Percentage West
Interest Only	573	6.68%	32,585,816.86	10.40%	84.23%	30.06%	69.94%
Monthly	7,795	90.92%	275,016,661.70	87.79%	52.76%	39.86%	60.14%
Two-Monthly	1	0.01%	34,318.18	0.01%	68.92%	100.00%	0.00%
Quarterly	197	2.30%	5,604,615.09	1.79%	52.84%	21.71%	78.29%
Semi-Annually	7	0.08%	20,841.77	0.01%	14.96%	85.63%	14.37%
	8,573	100.00%	313,262,253.60	100.00%	56.04%	38.52%	61.48%

 Collection Period:
 08/01/2020 to 10/31/2020

 Determination Date:
 10/12/2020 to 10/31/2020

 Delivery to Trustee:
 11/13/2020 to 10/31/2020

Top 20 Borrowers

Percentage West	Percentage East	Weighted Average LTV	Current Principal Balance (%)	Current Principal Balance	Number of Reference Claims (%)	Number of Reference Claims	Top 20 Borrowers
100.00%	0.00%	38.16%	0.19%	579,537.72	0.02%	1	1
100.00%	0.00%	97.33%	0.12%	373,243.08	0.02%	1	2
100.00%	0.00%	34.51%	0.11%	330,596.34	0.02%	1	3
100.00%	0.00%	59.76%	0.10%	325,668.09	0.02%	1	4
100.00%	0.00%	95.24%	0.10%	320,000.00	0.02%	1	5
100.00%	0.00%	68.56%	0.10%	316,078.73	0.02%	1	6
100.00%	0.00%	41.70%	0.10%	309,382.90	0.02%	1	7
0.00%	100.00%	73.24%	0.10%	306,869.57	0.02%	1	8
100.00%	0.00%	47.52%	0.10%	303,703.88	0.02%	1	9
100.00%	0.00%	77.72%	0.09%	279,791.27	0.02%	1	10
100.00%	0.00%	43.31%	0.09%	276,771.47	0.04%	2	11
100.00%	0.00%	45.63%	0.09%	272,939.15	0.02%	1	12
0.00%	100.00%	96.04%	0.09%	270,067.81	0.02%	1	13
100.00%	0.00%	97.06%	0.08%	264,000.00	0.02%	1	14
100.00%	0.00%	87.07%	0.08%	260,341.72	0.02%	1	15
100.00%	0.00%	68.93%	0.08%	259,864.97	0.02%	1	16
100.00%	0.00%	40.25%	0.08%	259,689.27	0.04%	2	17
100.00%	0.00%	65.63%	0.08%	252,681.52	0.02%	1	18
100.00%	0.00%	83.26%	0.08%	247,332.00	0.02%	1	19
0.00%	100.00%	83.20%	0.08%	242,118.77	0.02%	1	20
60.98%	39.02%	55.85%	98.07%	307,211,575.34	99.52%	4,544	Other
61.48%	38.52%	56.04%	100.00%	313,262,253.60	100.00%	4,566	

Collection Period: 08/01/2020 to 10/31/2020

 Determination Date:
 10/12/2020

 Delivery to Trustee:
 11/13/2020

 Trustee Confirmation:
 11/19/2020

 Payment Date:
 11/26/2020

 Early Redemption Date:
 11/28/2011

All Amounts in Euro

Loans per Borrower

Loans per Borrower	Number of Reference Claims	Number of Reference Claims (%)	Number of Borrowers	Number of Borrowers (%)	Current Principal Balance	Current Principal Balance (%)	Average Current Principal Balance per Borrower	Weighted Average LTV	Percentage East	Percentage West
1	4,541	99.45%	4,541	99.74%	311,926,605.47	99.57%	68,691.17	56.09%	38.65%	61.35%
2	22	0.48%	11	0.24%	1,212,666.79	0.39%	110,242.44	46.98%	6.82%	93.18%
3	3	0.07%	1	0.02%	122,981.34	0.04%	122,981.34	25.33%	21.86%	78.14%
	4,566	100.00%	4,553	100.00%	313,262,253.60	100.00%	68,803.48	56.04%	38.52%	61.48%

Current Principal Balance by Borrower

Current Principal Balance by Borrower	Number of Reference Claims	Number of Reference Claims (%)	Number of Borrowers	Number of Borrowers (%)	Current Principal Balance	Current Principal Balance (%)	Weighted Average LTV	Percentage East	Percentage West
]0 - 50,000]	1,835	40.19%	1,830	40.19%	50,471,645.28	16.11%	30.38%	42.33%	57.67%
]50,000 - 100,000]	1,752	38.37%	1,750	38.44%	128,518,061.62	41.03%	52.49%	44.16%	55.84%
]100,000 - 150,000]	721	15.79%	719	15.79%	86,582,540.38	27.64%	66.67%	36.44%	63.56%
]150,000 - 200,000]	193	4.23%	191	4.20%	32,224,860.08	10.29%	74.22%	26.90%	73.10%
]200,000 - 250,000]	45	0.99%	45	0.99%	9,903,918.75	3.16%	76.16%	17.86%	82.14%
]250,000 - 300,000]	11	0.24%	9	0.20%	2,396,147.18	0.76%	69.01%	11.27%	88.73%
]300,000 - 350,000]	7	0.15%	7	0.15%	2,212,299.51	0.71%	60.04%	13.87%	86.13%
]350,000 - 400,000]	1	0.02%	1	0.02%	373,243.08	0.12%	97.33%	0.00%	100.00%
]500,000 - 750,000]	1	0.02%	1	0.02%	579,537.72	0.19%	38.16%	0.00%	100.00%
	4,566	100.00%	4,553	100.00%	313,262,253.60	100.00%	56.04%	38.52%	61.48%

Minimum: 44.56 Maximum: 579,537.72 68,803.48 Average:

08/01/2020 to 10/31/2020 **Collection Period:**

Determination Date: 10/12/2020 **Delivery to Trustee:** 11/13/2020 **Trustee Confirmation:** 11/19/2020 **Payment Date:**

11/26/2020 Early Redemption Date: 11/28/2011

All Amounts in Euro

Remaining Term

Remaining Term (Months)	Number of Loan Parts	Number of Loan Parts (%)	Current Principal Balance	Current Principal Balance (%)	Weighted Average LTV	Percentage East	Percentage West
]0-24]	358	4.18%	1,730,401.70	0.55%	12.96%	43.70%	56.30%
]24-48]	734	8.56%	10,039,243.11	3.20%	21.73%	41.48%	58.52%
]48-72]	699	8.15%	14,921,124.11	4.76%	34.32%	32.15%	67.85%
]72-96]	722	8.42%	19,804,398.27	6.32%	37.24%	37.67%	62.33%
]96-120]	912	10.64%	30,574,618.95	9.76%	45.87%	39.36%	60.64%
]120-144]	644	7.51%	23,522,509.71	7.51%	48.70%	38.73%	61.27%
]144-168]	823	9.60%	31,403,024.70	10.02%	54.83%	41.13%	58.87%
]168-192]	611	7.13%	27,421,465.19	8.75%	59.08%	42.95%	57.05%
]192-216]	585	6.82%	28,456,701.59	9.08%	65.78%	36.68%	63.32%
]216-240]	594	6.93%	31,092,763.20	9.93%	74.10%	35.87%	64.13%
]240-264]	347	4.05%	16,076,938.49	5.13%	60.79%	37.86%	62.14%
]264-288]	318	3.71%	14,882,583.24	4.75%	64.81%	44.17%	55.83%
]288-312]	232	2.71%	11,893,599.80	3.80%	62.15%	39.92%	60.08%
]312-336]	228	2.66%	12,469,451.00	3.98%	64.68%	44.14%	55.86%
]336-360]	161	1.88%	8,491,685.08	2.71%	63.01%	40.50%	59.50%
]360-384]	605	7.06%	30,481,745.46	9.73%	64.85%	31.89%	68.11%
	8,573	100.00%	313,262,253.60	100.00%	56.04%	38.52%	61.48%

Minimum:1.00Maximum:361.00Weighted Average:197.46

 Collection Period:
 08/01/2020
 to 10/31/2020

 Determination Date:
 10/12/2020
 All Amounts in Euro

 Delivery to Trustee:
 11/13/2020

 Trustee Confirmation:
 11/19/2020

 Payment Date:
 11/26/2020

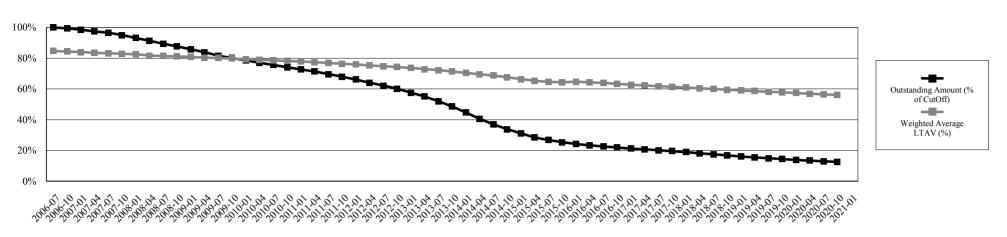
Early Redemption Date: 11/28/2011

Collection Period:

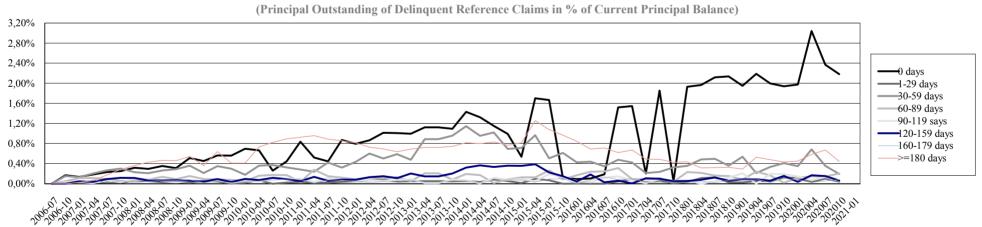
Early Redemption Date: 11/28/2011

08/01/2020 to 10/31/2020

Amortisation and LTAV



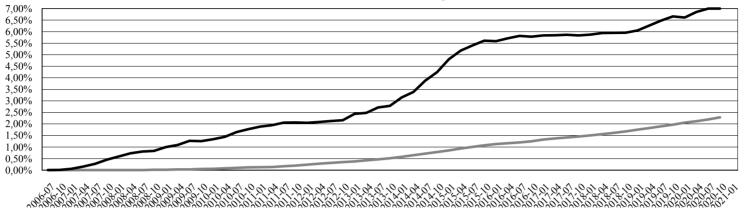
Delinquency Profile



Determination Date:	10/12/2020	All Amounts in Euro	
Delivery to Trustee:	11/13/2020		Reference Pool Servicer: Deutsche Bank AG
Trustee Confirmation:	11/19/2020		
Payment Date:	11/26/2020		

Loss Performance and Credit Events

% of Current Principal Balance



Aggregated Losses
Aggregated Credit
Events

 Collection Period:
 08/01/2020
 to
 10/31/2020

 Determination Date:
 10/12/2020
 *
 *

 Delivery to Trustee:
 11/13/2020
 *
 *

 Trustee Confirmation:
 11/19/2020
 *
 *

 Payment Date:
 11/26/2020
 *
 *

 Early Redemption Date:
 11/28/2011
 *
 *

All Amounts in Euro

Pool History

Period	Quarter	Outstanding	Weighted	Seasoning	Aggregated	Liquidated	Aggregated	, , , , , , , , , , , , , , , , , , , ,				al Outstanding of Delinquent Reference Claims (in % of Current Principal Balance			ipal Balance)	Current
		Amount	Average	(in Years)	Losses	Reference	Credit	0 days	1 - 29	30 - 59	60 - 89	90-119	120-149	150-179	>= 180	Principal
			LTV			Claims	Events		days	days	days	days	days	days	days	Balance
1	07/31/2006	100.00%	84.62%	3.97	0.00%	0.00%	0.00%	0.00%	0.00%	0.00%	0.00%	0.00%	0.00%	0.00%	0.00%	2,511,131,720.59
2	10/31/2006	99.37%	84.32%	4.38	0.00%	0.00%	0.01%	0.00%	0.00%	0.00%	0.05%	0.03%	0.00%	0.00%	0.00%	2,495,399,768.11
3	01/31/2007	98.51%	83.99%	4.62	0.00%	0.00%	0.01%	0.17%	0.02%	0.13%	0.03%	0.03%	0.05%	0.03%	0.00%	2,473,689,437.98
3 4	04/30/2007	97.45%	83.51%	4.86	0.00%	0.00%	0.05%	0.14%	0.03%	0.13%	0.11%	0.03%	0.03%	0.03%	0.05%	2,447,099,661.13
5	07/31/2007	96.60%	83.16%	5.11	0.00%	0.00%	0.13%	0.13%	0.03%	0.20%	0.1176	0.01%	0.04%	0.07%	0.00%	2,425,860,171.03
6	10/31/2007	95.01%	82.87%	5.32	0.00%	0.00%	0.2776	0.25%	0.03%	0.27%	0.05%	0.07%	0.0976	0.02%	0.1776	2,385,951,063.50
7	01/31/2007	93.13%	82.59%	5.52	0.00%	0.00%	0.59%	0.23%	0.02%	0.30%	0.06%	0.03%	0.12%	0.00%	0.29%	2,338,629,986.42
8	04/30/2008	91.28%	81.70%	5.73	0.00%	0.01%	0.73%	0.32%	0.06%	0.23%	0.00%	0.10%	0.1176	0.02%	0.43%	2,292,096,446.52
9	07/31/2008	89.39%	81.44%	5.94	0.00%	0.01%	0.7376	0.25%	0.00%	0.21%	0.0976	0.10%	0.00%	0.03%	0.43%	2,244,701,355.74
10	10/31/2008	87.68%	81.13%	6.15	0.00%	0.01%	0.83%	0.33%	0.03%	0.27%	0.14%	0.03%	0.07%	0.07%	0.47%	2,244,701,333.74
10	01/31/2009	85.79%	80.80%	6.35	0.01%	0.01%	1.00%	0.51%	0.03%	0.29%	0.05%	0.05%	0.06%	0.08%	0.54%	2,154,361,232.94
12	04/30/2009	83.86%	80.36%	6.57	0.01%	0.03%	1.09%	0.45%	0.02%	0.30%	0.13%	0.00%	0.00%	0.03%	0.34%	2,105,813,087.42
13	07/31/2009	81.64%	80.10%	6.77	0.02%	0.04%	1.26%	0.45%	0.05%	0.21%	0.09%	0.03%	0.04%	0.02%	0.50%	2,049,989,999.79
	10/31/2009	80.07%	79.79%	7.00	0.02%	0.03%	1.26%	0.56%	0.03%	0.33%	0.09%	0.07%	0.04%	0.03%	0.04%	2,010,620,416.68
14	01/31/2009	78.56%	79.79%	7.00	0.03%	0.07%	1.20%	0.36%	0.00%	0.30%	0.08%	0.02%	0.04%	0.02%	0.41%	1,972,836,080.17
15	04/30/2010	77.07%	78.90%	7.23	0.04%	0.09%	1.33%	0.70%	0.02%	0.16%	0.06%	0.03%	0.09%	0.05%	0.41%	1,935,276,312.45
16 17	07/31/2010	75.58%	78.58%	7.40	0.07%	0.12%	1.44 / 6	0.07%	0.00%	0.30%	0.18%	0.04%	0.07%	0.00%	0.73%	1,897,898,941.46
	10/31/2010	73.38% 74.11%	78.20%	7.09	0.07%	0.13%	1.03%	0.26%	0.00%	0.37%	0.18%	0.11%	0.12%	0.07%	0.85%	1,860,911,751.67
18	01/31/2010	72.71%	78.20%	8.15	0.08%	0.19%	1.78%	0.44%	0.02%	0.33%	0.17%	0.09%	0.05%	0.10%	0.89%	1,825,921,645.05
19			77.40%	8.37		0.22%		0.52%	0.04%	0.28%	0.04%		0.03%	0.09%		
20	04/31/2011	71.29%			0.09%		1.95%			0.42%		0.03%		0.01%	0.96%	1,790,292,329.43
21	07/31/2011	69.65% 67.98%	76.93%	8.61	0.11%	0.27%	2.05%	0.45% 0.87%	0.02% 0.04%	0.42%	0.15% 0.12%	0.11% 0.09%	0.06% 0.08%	0.08%	0.89% 0.86%	1,748,995,875.43
22	10/31/2011		76.42% 75.89%	8.85 9.08	0.13%	0.32% 0.38%	2.06%	0.87%	0.04%	0.32%	0.12%	0.09%	0.08%	0.07%	0.86%	1,707,100,440.67
23	01/31/2012	66.07%			0.16%		2.05%									1,659,191,616.54
24	04/30/2012	64.09%	75.32%	9.31	0.18%	0.43%	2.08%	0.87%	0.07%	0.60%	0.12%	0.08%	0.13%	0.02%	0.73%	1,609,334,612.91
25	07/31/2012	62.15%	74.79%	9.55	0.19%	0.47%	2.12%	1.02%	0.08%	0.50%	0.11%	0.05%	0.15%	0.04%	0.69%	1,560,778,930.79
26	10/31/2012	60.15%	74.28%	9.78	0.21%	0.52%	2.16%	1.04%	0.04%	0.61%	0.13%	0.08%	0.12%	0.03%	0.66%	1,510,441,888.74
27	01/31/2013	57.59%	73.57%	10.02	0.22%	0.55%	2.44%	1.08%	0.05%	0.51%	0.06%	0.10%	0.22%	0.08%	0.75%	1,446,182,896.38
28	04/30/2013	55.04%	72.85%	10.27	0.23%	0.60%	2.48%	1.12%	0.05%	0.89%	0.21%	0.01%	0.15%	0.03%	0.72%	1,382,092,278.52
29	07/31/2013	52.01%	72.22%	10.51	0.24%	0.62%	2.71%	0.05%	0.00%	0.86%	0.07%	0.14%	0.20%	0.08%	0.72%	1,305,915,492.38
30	10/31/2013	48.56%	71.32%	10.80	0.25%	0.65%	2.78%	1.10%	0.05%	0.96%	0.08%	0.08%	0.20%	0.06%	0.74%	1,219,466,363.27
31	01/31/2014	44.66%	70.35%	11.08	0.26%	0.68%	3.15%	1.43%	0.06%	1.15%	0.19%	0.07%	0.32%	0.06%	0.82%	1,121,430,688.57
32	04/30/2014	40.60%	69.55%	11.39	0.26%	0.70%	3.38%	1.46%	0.04%	1.05%	0.19%	0.01%	0.40%	0.02%	0.88%	1,019,592,970.36
33	07/31/2014	36.93%	68.66%	11.73	0.26%	0.71%	3.88%	1.40%	0.10%	1.24%	0.01%	0.14%	0.41%	0.08%	1.01%	927,346,380.18

Collection Period: 08/01/2020 to 10/31/2020

 Determination Date:
 10/12/2020

 Delivery to Trustee:
 11/13/2020

 Trustee Confirmation:
 11/19/2020

 Payment Date:
 11/26/2020

 Early Redemption Date:
 11/28/2011

All Amounts in Euro

Investor Notification

DΤ	D T)om	:.:	١.	20	06 1	
"	5 1	เดท	ıcı	le.	20	UO-	

34	10/31/2014	33.81%	67.62%	12.07	0.26%	0.71%	4.25%	1.32%	0.07%	0.92%	0.11%	0.10%	0.48%	0.11%	1.01%	849,059,895.96
35	01/31/2015	31.14%	66.41%	12.44	0.26%	0.72%	4.81%	0.77%	0.02%	1.02%	0.18%	0.13%	0.51%	0.10%	1.17%	781,997,721.67
36	04/30/2015	28.43%	65.27%	12.79	0.26%	0.73%	5.18%	1.71%	0.10%	0.97%	0.13%	0.05%	0.39%	0.03%	1.26%	713,960,200.15
37	07/31/2015	26.71%	64.55%	13.12	0.27%	0.74%	5.40%	1.67%	0.07%	0.51%	0.27%	0.20%	0.23%	0.10%	1.08%	670,775,331.03
38	10/31/2015	25.38%	64.33%	13.42	0.27%	0.76%	5.61%	0.12%	0.00%	0.62%	0.09%	0.13%	0.15%	0.10%	0.97%	637,413,741.16
39	01/31/2016	24.11%	64.66%	13.70	0.27%	0.76%	5.59%	0.09%	0.00%	0.43%	0.17%	0.06%	0.05%	0.00%	0.85%	605,554,682.44
40	04/30/2016	23.35%	64.30%	13.94	0.27%	0.76%	5.72%	0.10%	0.00%	0.44%	0.24%	0.03%	0.18%	0.08%	0.69%	586,450,779.23
41	07/31/2016	22.64%	63.98%	14.16	0.27%	0.76%	5.82%	0.19%	0.00%	0.35%	0.25%	0.12%	0.03%	0.14%	0.72%	568,533,587.78
42	10/31/2016	21.88%	63.28%	14.40	0.27%	0.77%	5.78%	1.53%	0.04%	0.48%	0.31%	0.15%	0.06%	0.08%	0.62%	549,452,045.17
43	01/31/2017	21.16%	62.70%	14.64	0.28%	0.80%	5.83%	1.56%	0.09%	0.43%	0.09%	0.06%	0.01%	0.10%	0.68%	531,347,969.43
44	04/30/2017	20.70%	62.34%	14.88	0.28%	0.80%	5.84%	0.21%	0.03%	0.22%	0.09%	0.01%	0.11%	0.03%	0.49%	519,847,340.36
45	07/31/2017	20.09%	61.77%	15.12	0.28%	0.81%	5.86%	1.86%	0.06%	0.24%	0.11%	0.09%	0.10%	0.03%	0.49%	504,469,267.09
46	10/31/2017	19.51%	61.35%	15.35	0.28%	0.81%	5.83%	0.05%	0.01%	0.33%	0.04%	0.06%	0.05%	0.01%	0.43%	489,899,476.70
47	01/31/2018	18.87%	60.94%	15.55	0.28%	0.81%	5.88%	1.94%	0.03%	0.36%	0.23%	0.06%	0.05%	0.02%	0.44%	473,805,303.86
48	04/30/2018	18.16%	60.45%	15.76	0.28%	0.81%	5.94%	1.97%	0.11%	0.49%	0.22%	0.00%	0.08%	0.05%	0.31%	456,104,864.30
49	07/31/2018	17.49%	60.04%	15.98	0.28%	0.81%	5.95%	2.13%	0.13%	0.50%	0.16%	0.05%	0.13%	0.02%	0.32%	439,209,161.82
50	10/31/2018	16.81%	59.44%	16.15	0.28%	0.81%	5.96%	2.15%	0.03%	0.36%	0.15%	0.12%	0.06%	0.07%	0.33%	422,220,602.34
51	01/31/2019	16.10%	59.01%	16.36	0.28%	0.81%	6.06%	1.96%	0.03%	0.54%	0.08%	0.21%	0.09%	0.09%	0.29%	404,210,690.57
52	04/30/2019	15.47%	58.60%	16.58	0.28%	0.81%	6.27%	2.20%	0.05%	0.22%	0.24%	0.00%	0.09%	0.10%	0.53%	388,572,660.16
53	07/31/2019	14.86%	58.16%	16.81	0.28%	0.81%	6.48%	2.01%	0.05%	0.33%	0.17%	0.19%	0.06%	0.02%	0.48%	373,116,359.96
54	10/31/2019	14.34%	57.82%	17.04	0.28%	0.81%	6.66%	1.95%	0.13%	0.41%	0.02%	0.19%	0.16%	0.10%	0.44%	360,155,850.59
55	01/31/2020	13.79%	57.34%	17.26	0.28%	0.81%	6.61%	1.98%	0.11%	0.35%	0.12%	0.14%	0.04%	0.08%	0.45%	346,324,689.45
56	04/30/2020	13.38%	56.86%	17.49	0.28%	0.81%	6.86%	3.06%	0.04%	0.69%	0.15%	0.07%	0.17%	0.03%	0.59%	335,868,122.50
57	07/31/2020	12.93%	56.46%	17.72	0.28%	0.81%	7.06%	2.33%	0.10%	0.36%	0.14%	0.13%	0.28%	0.06%	0.60%	324,582,774.39
58	10/31/2020	12.47%	56.04%	17.95	0.29%	0.82%	7.10%	2.19%	0.04%	0.19%	0.20%	0.06%	0.06%	0.08%	0.45%	313,262,253.60
59	01/31/2021															

Collection Period: 08/01/2020 to 10/31/2020 **Determination Date:** 10/12/2020 **Delivery to Trustee:** 11/13/2020 **Trustee Confirmation:** 11/19/2020 **Payment Date:** 11/26/2020 Early Redemption Date: 11/28/2011

All Amounts in Euro

^{*:} The value in this field is not zero, but rounded below 0.00%.

-The figures of Principal Outstanding of Delinquent Reference Claims of periods 14 and 15 are biased downwards due to the applied erroneous routine for the correction of technical delinquencies.